

Agenda

- I. Call to Order
- II. Roll Call; Establish Quorum
- III. Public Comment Period
- IV. Action Items
 - a. Approval of Agenda
 - b. Approval of Previous Minutes: 3-4-24

V. Discussion Items

a. Strategic Plan & Continuous Improvement Plan Updates

VI. Information Items

- a. Principal's Report
- VII. Announcements
- VIII. Public Comment Period
- IX. Adjournment



2024 Data Dig to Inform Strategic Plan & Continuous Improvement Plan



Data Points to Consider

- Spring Results
- Cohort Data for 3, 4, 5
- Fall to Spring Comparison
 - o Literacy
 - Numeracy

Overall View of MES, Grades 2 - 5 in MAP

READING

Window	Exams				
Spring 2022-2023	541	6%	15%	38%	40%
Fall 2023-2024	493	10%	18%	36%	36%
Winter 2023-2024	492	7%	19%	35%	39%
Spring 2023-2024	490	8%	17%	38%	37%

Window	Exams				
Spring 2022-2023	541	5%	22%	44%	30%
Fall 2023-2024	492	5%	26%	44%	25%
Winter 2023-2024	491	4%	25%	47%	23%
Spring 2023-2024	488	5%	25%	42%	28%

COHORT: Current 3rd Graders

READING

Window	Grade	Exam	Exams				
Spring 2022-2023	02	Reading	128	5%	22%	38%	35%
Fall 2023-2024	03	Reading	112		17%	42%	36%
Winter 2023-2024	03	Reading	110	5%	15%	33%	46%
Spring 2023-2024	03	Reading	112	7%	15%	38%	39%

Window	Grade	Exam	Exams			
Spring 2022-2023	02	Math	128	14%	48%	34%
Fall 2023-2024	03	Math	111	19%	37%	43%
Winter 2023-2024	03	Math	110	12%	49%	36%
Spring 2023-2024	03	Math	112	16%	46%	36%

COHORT: Current 4th Graders

READING

Window	Grade	Exam	Exams				
Spring 2022-2023	03	Reading	146	8%	17%	33%	42%
Fall 2023-2024	04	Reading	138	9%	18%	28%	45%
Winter 2023-2024	04	Reading	140	9%	19%	25%	47%
Spring 2023-2024	04	Reading	139	9%	17%	32%	42%

Window	Grade	Exam	Exams				
Spring 2022-2023	03	Math	146		22%	36%	38%
Fall 2023-2024	04	Math	138	7%	21%	45%	28%
Winter 2023-2024	04	Math	140	6%	24%	48%	22%
Spring 2023-2024	04	Math	139	6%	29%	38%	27%

COHORT: Current 5th Graders

READING

Window	Grade	Exam	Exams			
Spring 2022-2023	04	Reading	141	7% 9%	37%	47%
Fall 2023-2024	05	Reading	130	14%	51%	32%
Winter 2023-2024	05	Reading	130	18%	48%	29%
Spring 2023-2024	05	Reading	127	16%	46%	34%

Window	Grade	Exam	Exams				
Spring 2022-2023	04	Math	141	8%	28%	53%	11%
Fall 2023-2024	05	Math	130	6%	35%	50%	9%
Winter 2023-2024	05	Math	129		37%	49%	10%
Spring 2023-2024	05	Math	125		32%	53%	11%

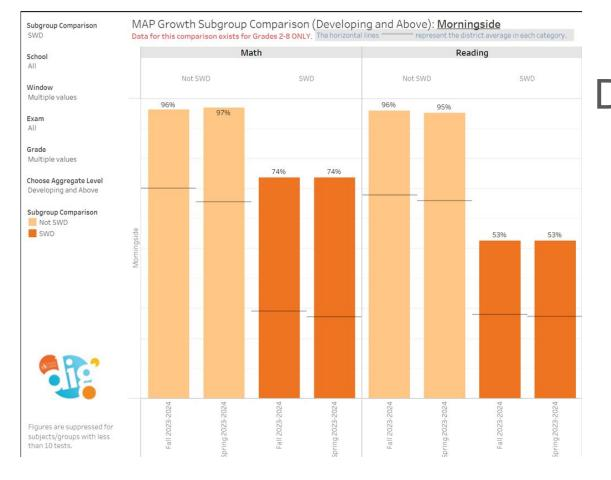
Cluster View: Current 2nd Grade

School	Window	Exa	ims							
DISTRICT Fall 2023-2024		2,7	25	4	.0%		28%	19%		13%
	Spring 2023-202	4 2,8	02	37	%		28%	22%	1	13%
School	Window	Exams								
Springdale	Fall 2023-2024	83	19%	19% 18%		28	%	359	6	
	Spring 2023-2024	82	15%	10%		32%		44%		
Lin	Fall 2023-2024	86	10% 26%			37%		27%		
	Spring 2023-2024	85	6%	22%		42%)	2	29%	
VHE	Fall 2023-2024	90	17%	1	9%	36%		i i i i i i i i i i i i i i i i i i i	29%	
	Spring 2023-2024	91	14%	2	24%		34%		27%	
Morningside	Fall 2023-2024	113	229	6	23%		23%	32	2%	
	Spring 2023-2024	112	11%	22%		349	6	33	%	
Hope-Hill	Fall 2023-2024	67		51	1%		34	%	9%	6%
	Spring 2023-2024	71		51	1%		31%		13%	6%

READING

School	Window	Exams				
DISTRICT	Fall 2023-2024	2,719	27%	43%	23%	8%
	Spring 2023-2024	2,779	27%	40%	21%	12%

School	Window	Exams				
Springdale	Fall 2023-2024	82	7%	26%	39%	28%
	Spring 2023-2024	81	11%	14%	38%	37%
Lin	Fall 2023-2024	86		33%	44%	20%
	Spring 2023-2024	85		20%	46%	31%
Morningside	Fall 2023-2024	113	5%	30%	43%	21%
	Spring 2023-2024	112	6%	21%	31%	41%
VHE	Fall 2023-2024	90	7%	31%	34%	28%
	Spring 2023-2024	91	12%	26%	27%	34%
Hope-Hill	Fall 2023-2024	68	24%		54%	19%
	Spring 2023-2024	70		30%	53%	14%



Subgroup by SWD: Proficient & Above in Math & Reading



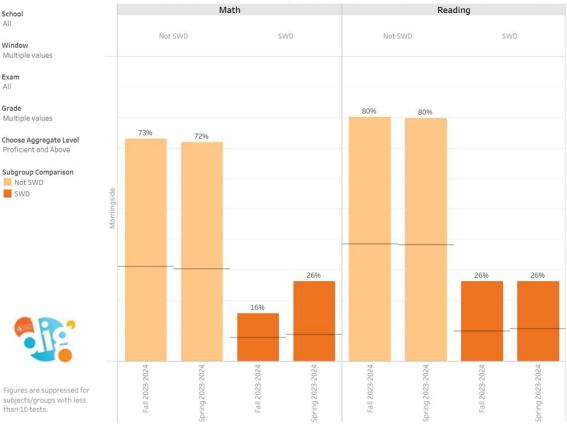
Figures are suppressed for subjects/groups with less

Subgroup by SWD: Developing & Above in Math & Reading



School All

Exam All Grade MAP Growth Subgroup Comparison (Proficient and Above): Morningside Data for this comparison exists for Grades 2-8 ONLY. The horizontal lines "

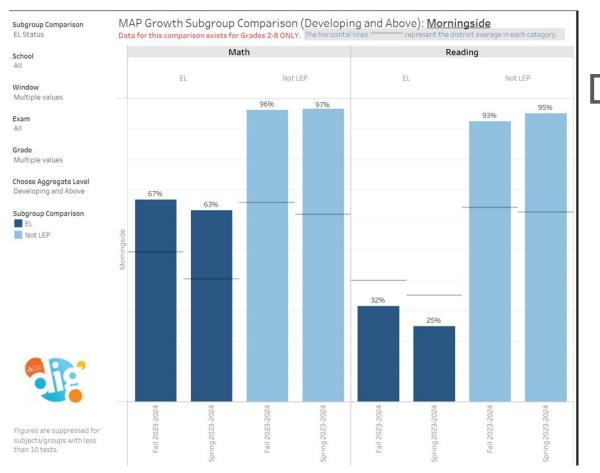


Subgroup Comparison SWD	M/ Dat	AP Growth a for this comp	Subgroup arison exists for	Comparisor Grades 2-8 ONL	n (Beginnin Y. The horizontal	g): <u>Morning</u> Hines	gside represent the dis	trict average in ea	ach category.
School			Ma	ath			Rea	ding	
Window Multiple values		Not	SWD	SV	VD	Not	SWD	SI	VD
Exam All									
Grade Multiple values									
Choose Aggregate Level Beginning								<u>.</u>	
Subgroup Comparison Not SWD	de								
	Morningside							47%	47%
	-			26%	26%				
		4%	3%			4%	5%		
Figures are suppressed for subjects/groups with less than 10 tests.		Fall 2023-2024	Spring 2023-2024	Fall 2023-2024	Spring 2023-2024	Fall 2023-2024	Spring 2023-2024	Fall 2023-2024	Spring 2023-2024

Subgroup by SWD: Distinguished in Math & Reading

Subgroup by SWD: Beginning in Math & Reading





Subgroup by ESOL: Proficient & Above in Math & Reading

Subgroup by ESOL: Developing & Above in Math & Reading

Subgroup Comparison EL Status



MAP Growth Subgroup Comparison (Proficient and Above): <u>Morningside</u> Data for this comparison exists for Grades 2-8 ONLY. The horizontal lines represent the district average in ea

73%

Not LEP

71%

Reading

Not LEP

75%

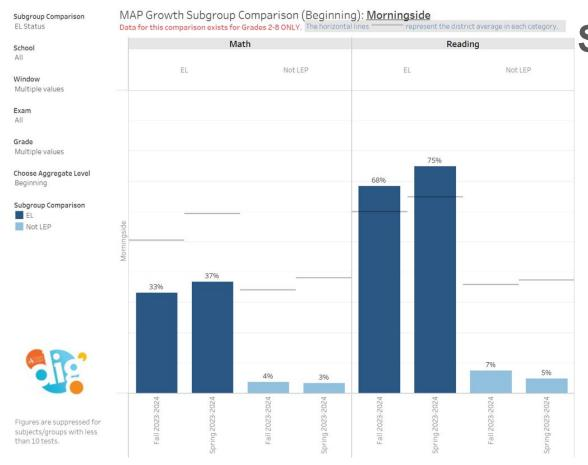
78%

EL

10%

596

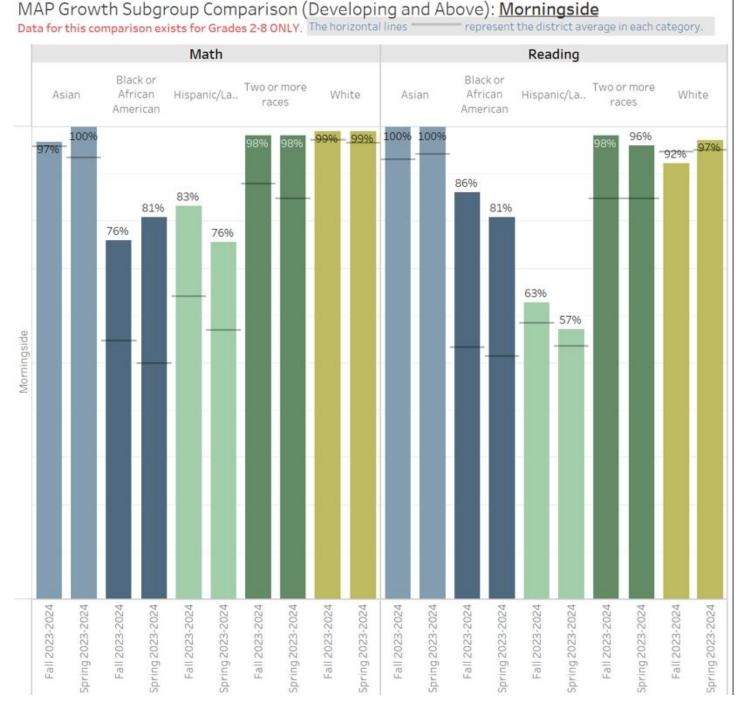
Math



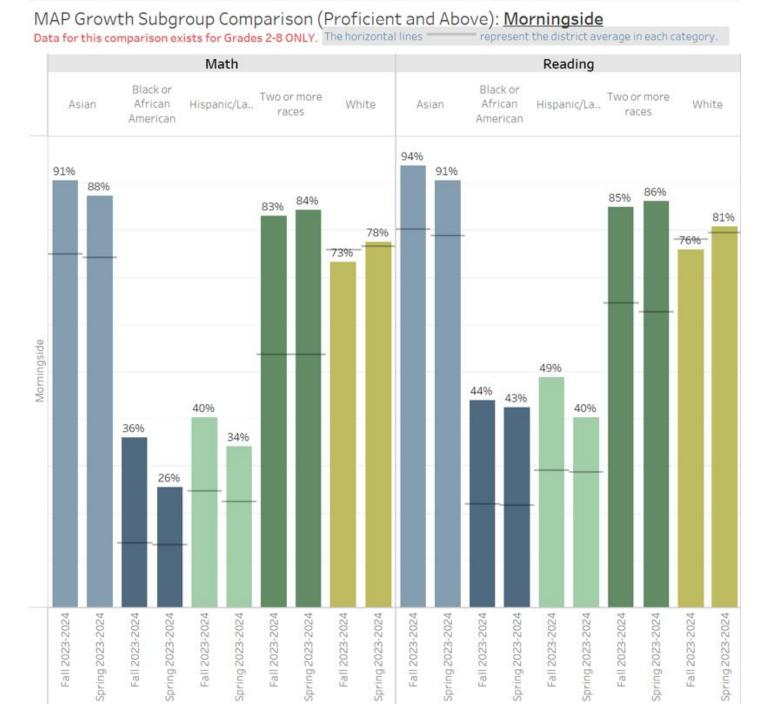
Subgroup by ESOL: Distinguished in Math & Reading

Subgroup by ESOL: Beginning in Math & Reading

School			Ma	ith			Rea	ding	
All Nindow Multiple values		E	L	No	ot LEP		EL	Not	LEP
Exam All									
Grade Multiple values									
Choose Aggregate Level Distinguished									
Subgroup Comparison	0								
Not LEP	Morningside								
	Mo							38%	39%
								_	
		Fall 2023-2024	Spring 2023-2024						
Figures are suppressed for subjects/groups with less than 10 tests.		II 202	1g 202:	all 202:	ig 202:	all 202:	ig 202:	all 202	ig 202



Subgroup by Ethnicity: Developing & Above in Math & Reading



Subgroup by Ethnicity: Proficient & Above in Math & Reading

MAP Growth Subgroup Comparison (Beginning): Morningside

Data for this comparison exists for Grades 2-8 ONLY. The horizontal lines represent the district average in each category.

				Ma	ath									Read	ding				
Asi	an	Afr	ican	Hispar	nic/La			W	nite	As	ian	Afri	can	Hispar	iic/La			Wh	nite
			-												43%	-			
														37%					
		24%	19%	17%	24%								19%						
204												14%					4%	8%	- 20
	0%							1%	196	0%	0%								-39
Fall 2023-2024	Spring 2023-2024	Fall 2023-2024	Spring 2023-2024	Fall 2023-2024	Spring 2023-2024	Fall 2023-2024	Spring 2023-2024	Fall 2023-2024	Spring 2023-2024	Fall 2023-2024	Spring 2023-2024	Fall 2023-2024	Spring 2023-2024	Fall 2023-2024	Spring 2023-2024	Fall 2023-2024	Spring 2023-2024	Fall 2023-2024	Suring 2023-2024
	3%	0%	Asian Afr Ame 24%	American 24% 19%	Asian Black or African Hispan American Hispan	Asian African Hispanic/La American	Asian African American Hispanic/La Two or rac	Asian African American Hispanic/La Two or more races	Asian African Hispanic/La Two or more races with American Hispanic/La Two or more races with a second s	Asian African American Hispanic/La Two or more races White White Asian American Hispanic/La Two or more races White 4 American Ame	Asian Black or Arican American Hispanic/La Two or more races White As	Asian Arican Hispanic/La Two or more races White Asian Asian American Hispanic/La Two or more races White Asian Asian Asian American Hispanic/La Two or more races White Asian Asia	Asian African American Hispanic/La Two or more white Asian Afri American Hispanic/La Two or more white Asian Afri American Hispanic/La Two or more white Asian Afri American American Amer	Asian African American Hispanic/La Two or more white Asian African American Ameri	Asian American Hispanic/La Two or more white Asian American Hispan American Hispanic/La The Asian American Hispan American Hispan American Hispan American Hispan American Hispan American Hispan American Hispan American Hispan Americ	Asian Arrican Hispanic/La. Two or more white Asian Arrican Hispanic/La. Asian Arrican Hispanic/La. Two or more white Asian Arrican Hispanic/La. Asian Arrican Hispanic/La. 4396 43 436 436 436 436 436 436 436	Asian African Hispanic/La. Two or more races White Asian African Hispanic/La. Two or races White Asian American Hispanic/La. Two or races African American American Hispanic/La. Two or races African American American Hispanic/La. Two or races African American Americ	Asian African Hispanic/La Two or more races white Asian American Hispanic/La Two or more races American Hispanic/La Two or more races and the second s	Asian African Hispanic/La Two or more races White Asian Black or African Hispanic/La Two or more races Wite Asian American Hispanic/La Two or more races Wite Asian American Hispanic/La. Two or more races with the traces and the

Subgroup by Ethnicity: Beginning Level in Math & Reading

MAP Growth Subgroup Comparison (Distinguished): Morningside

Data for this comparison exists for Grades 2-8 ONLY. The horizontal lines represent the district average in each category.

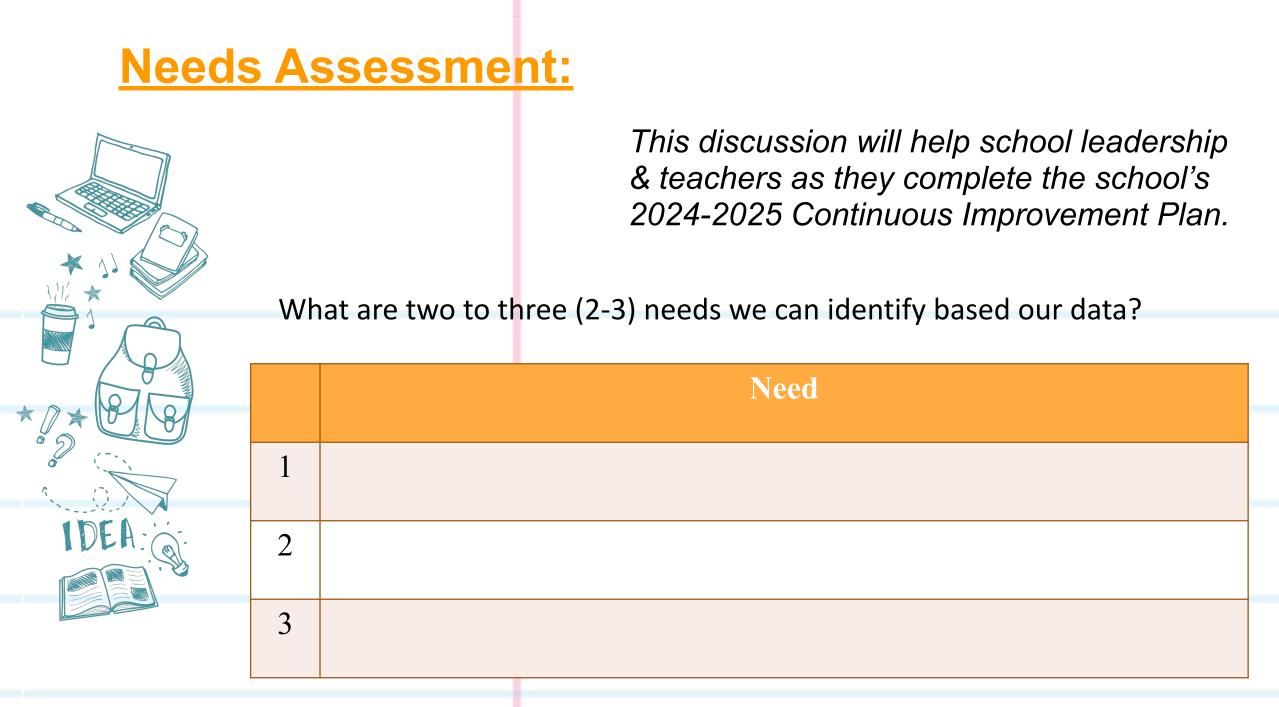
			Ma	ath									Rea	ding				
As	ian	Black or African American		nic/La		or more aces	W	nite	As	ian	Afr	ck or ican rican	Hispa	nic/La		or more ces	W	hite
50%	59%					47%			56%	59%					22233	47%		
					38%		26%	- 28%					21%	19%	42%	-	40%	404
		2%		12%							8%	11%	-	-				
Fall 2023-2024	Spring 2023-2024	Fall 2023-2024 Spring 2023-2024	Fall 2023-2024	Spring 2023-2024	Fall 2023-2024	Spring 2023-2024	Fall 2023-2024	Spring 2023-2024	Fall 2023-2024	Spring 2023-2024								

Subgroup: Distinguished in Math & Reading

Needs Assessment: Guiding Questions

- What does this data tell us?
- What good news is there to celebrate?
- Where are growth opportunities?
- What trends do we see in the data?





GO Team Election Results!

GO Team Election Results! Parents & Teachers Elected!

Kristen Cincotta	Kristina Benavides Davis
Chappelle Washington Freer	Allison Espelosin

In addition, please contact Principal Sofianos for any names for community seat possibilities.



Thank You for Your Service to GO Team!

Teacher Carla Daniels

Parent Ben Knaebel

Parent Jen Lieb

Community Rob Schuler



Budget Updates

Due to a combination of factors, including decreased revenue and recent legislative changes, the district will be implementing budget cuts. The District and Board understand that budget adjustments can be challenging and we are committed to minimizing the impact on our schools and students.

1

Updates to FY25 School Budgets*

Reduction to School Reserves:

- School reserve changes from 2% to 1% of the SSF allocation
 - Reduction strategy to help close the gap for FY25 Budget

Funds to Offset Reduction to School Reserves:

- Schools will receive their Title I Holdback (10% of Title I Allocation) earlier
 - Funds released at the start of FY25 budget
- Schools will receive carryover funds from FY24 Non-Salary funds, up to 150k
 - Funds available during Leveling Process to offset potential enrollment variability

* Contact your school principal for more information on school specific impacts.

Budget Updates

Reserves Cut: \$109,171 to \$41,734

Midtown Cluster Advisory

ems	ATLANTA PUBLIC SCHOOLS High-Level Status Update	Status Do May 2, 2
	 Priority Description: STEAM Implementation-Leaders ensure that all stakeholder information and learn about STEAM implementation. Action Steps: STEAM Room/Lab Audit (Inventory) Standardize labs across the cluster 	rs have ongoing opportunities to access Last Status May November 2023 May
	Prior	ity Highlights
	Key Activities Completed ✓ Morningside Science Fair/Night ✓ SPARK Light Night ✓ VHES Design Thinking STEAM Lab Complete STEAM Night ✓ Met with Dr. Warren Edwards ✓ Hope-Hill: Kinder PBL Science-based Field Trips ✓ Midtown HS - Georgia Tech Innovation Lab Tour (with Washington High School) ✓ Cluster STEAM Day at VHES	Key Activities through SY 24-25 • SPARK STEAM Certification • Mary Lin STEAM Certification • Morningside STEAM Certification • Hope-Hill Arts NOW • Cluster STEAM Strategy Planning • Beginning of year meeting-Principals and Coaches
	DELIVERABLES TIMELINES	BENCHMARKS CRITICAL SUCCESS FACTORS
	Key DeliverablesResponsibleDueStatusContact Dr. Warren Edwards – STEAM Lab AuditsKristy Perez (Sheletha)December 2023communeComplete STEAM Labs AuditTBDMarch 2024Image: Commune	 Standard STEM/STEAM Coach collaborative meetings Cluster School Visits Cluster STEAM Newsletter Blog (Semester)




Midtown Cluster Advisory

ems	ATLANTA PUBLIC SCHOOLS	Status Date May 2, 202					
	 Priority Description: Build cross-clu Action Steps: 1. Focus on FOUR cluster-wide ev 2. Continue current cross-cluster 3. Increase awareness across the 	vents opportunities with increas					
			ority Highlights				
	Key A Cluster Arts Night 2024 Midtown Graduates Visit Element Special Education PD Basketball Cluster Night Cross-aluster principal meetings Knight School, Saturday School, Gradu Helen Ruffin Reading Bowl Howard Middle – Fun on the Field Ris Cluster Night – Football Event	J		Continue and strengthen existing	through SY 24-25 events		
	DELIVE	RABLES TIMELINES	BENCHMARKS CRITICAL SUCCESS FACTORS				
	Key Deliverables	Responsible	Due Status	Increase attendance/participation			
	G No Major Issues Y Slippi						

Information

Announcements



GO Team Members

- Complete your end of year surveys
 - Principal Feedback Survey (AVAILABLE NOW! Check your email for the link)
 - GO Team Satisfaction Survey (Available May 1st)
 - Complete your required trainings ASAP
 - Contact the GO Team Office with any questions



